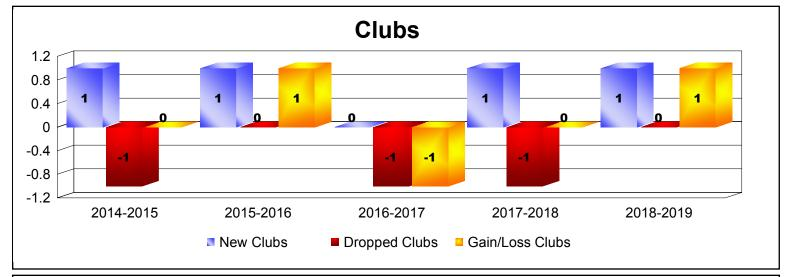
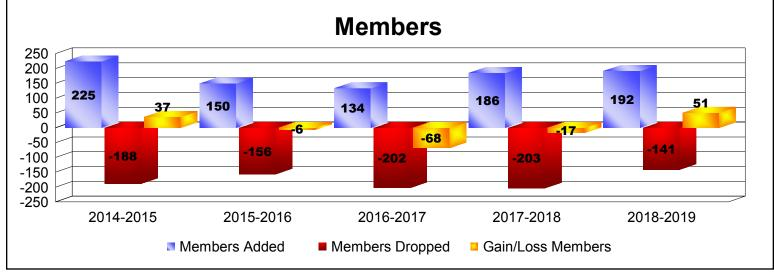
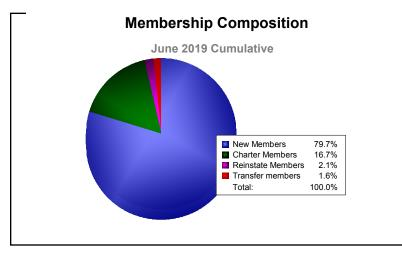
District 34 C

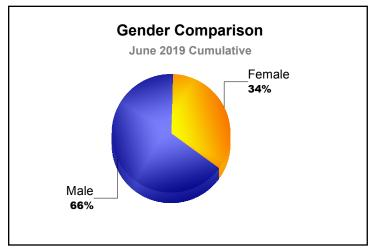
As of June 2019 Cumulative

Year	New Clubs	Dropped Clubs	Gain/ Loss Clubs	New Members	Charter Members	Reinstate Members	Transfer Members	Total Member Added	Total Members Dropped	Gain/ Loss Members
2014-2015	1	-1	0	169	40	3	13	225	-188	37
2015-2016	1	0	1	100	40	3	7	150	-156	-6
2016-2017	0	-1	-1	114	2	5	13	134	-202	-68
2017-2018	1	-1	0	141	31	7	7	186	-203	-17
2018-2019	1	0	1	153	32	4	3	192	-141	51
Average	1	-1	0	135	29	4	9	177	-178	-1









MBR0065 Page 1 of 1 10/3/2019 3:09:41PM